

Overview









- This workshop is co-organised by LRZ and NVIDIA Deep Learning Institute (DLI).
- NVIDIA Deep Learning Institute (DLI) offers hands-on training for developers, data scientists, and researchers looking to solve challenging problems with deep learning.
- The online workshop combines lectures about Accelerated Computing with OpenACC and CUDA with lectures about Fundamentals of Deep Learning for single and for Multi-GPUs.
- Learn how to accelerate your applications with OpenACC and CUDA, how to train and deploy a neural network to solve real-world problems, and how to effectively parallelize training of deep neural networks on Multi-GPUs.
- The lectures are interleaved with many hands-on sessions using Jupyter Notebooks. The exercises will be
 done on a fully configured GPU-accelerated workstation in the cloud.

PRACE Training



LRZ as part of the Gauss Centre for Supercomputing (GCS) belongs to the 14 **PRACE Training Centres** that started in 2012-2017-2020:

- Barcelona Supercomputing Center (Spain)
- CINECA Consorzio Interuniversitario (Italy)
- CSC IT Center for Science Ltd (Finland)
- EPCC at the University of Edinburgh (UK)
- Gauss Centre for Supercomputing (Germany)
- Maison de la Simulation (France)
- GRNET Greek Research and Technology Network (Greece)
- ICHEC Irish Centre for High-End Computing (Ireland)
- IT4I National Supercomputing Center VSB Technical University of Ostrava (Czech Republic)
- SURFsara (The Netherlands)
- TU Wien VSC Research Center (Austria)
- University ANTWERPEN VSC & CÉCI (Belgium)
- University of Ljubljana HPC Center Slovenia (Slovenia)
- Swedish National Infrastructure for Computing (SNIC) (Sweden)

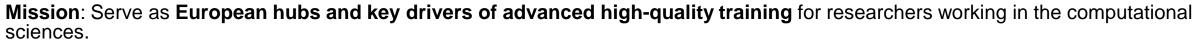












http://www.training.prace-ri.eu/











DEEP LEARNING INSTITUTE

DLI Mission: Help the world to solve the most challenging problems using AI and deep learning

We help developers, data scientists and engineers to get started in architecting, optimizing, and deploying neural networks to solve real-world problems in diverse industries such as autonomous vehicles, healthcare, robotics, media & entertainment and game development.

Lecturers





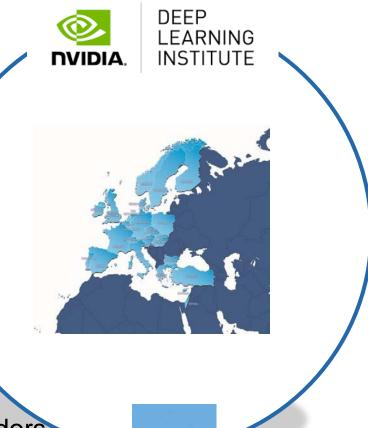






• Lecturers:

- PD Dr. Juan Durillo Barrionuevo (LRZ)
- Dr. Momme Allalen (LRZ)
- Dr. Volker Weinberg (LRZ)



All instructors are NVIDIA certified University Ambassadors.



1st day: Fundamentals of Accelerated Computing with OpenACC









• On the 1st day you learn the basics of OpenACC, a high-level programming language for programming on GPUs. Discover how to accelerate the performance of your applications beyond the limits of CPU-only programming with simple pragmas.

- You'll learn:
 - How to profile and optimize your CPU-only applications to identify hot spots for acceleration
 - How to use OpenACC directives to GPU accelerate your codebase
 - How to optimize data movement between the CPU and GPU accelerator
- Upon completion, you'll be ready to use OpenACC to GPU accelerate CPU-only applications.

2nd day: Fundamentals of Accelerated Computing with CUDA C/C++







- The CUDA computing platform enables the acceleration of CPU-only applications to run on the world's fastest massively parallel GPUs. On the 2nd day you experience C/C++ application acceleration by:
 - Accelerating CPU-only applications to run their latent parallelism on GPUs
 - Utilizing essential CUDA memory management techniques to optimize accelerated applications
 - Exposing accelerated application potential for concurrency and exploiting it with CUDA streams
 - Leveraging command line and visual profiling to guide and check your work
- Upon completion, you'll be able to accelerate and optimize existing C/C++ CPU-only applications using the most essential CUDA tools and techniques. You'll understand an iterative style of CUDA development that will allow you to ship accelerated applications fast.

3rd day: Fundamentals of Deep Learning









- Explore the fundamentals of deep learning by training neural networks and using results to improve performance and capabilities.
- During this day, you'll learn the basics of deep learning by training and deploying neural networks.
 You'll learn how to:
 - Implement common deep learning workflows, such as image classification and object detection
 - Experiment with data, training parameters, network structure, and other strategies to increase performance and capability
 - Deploy your neural networks to start solving real-world problems
- Upon completion, you'll be able to start solving problems on your own with deep learning.

4th day: Fundamentals of Deep Learning for Multi-GPUs









- The computational requirements of deep neural networks used to enable AI applications like self-driving cars are enormous. A single training cycle can take weeks on a single GPU or even years for larger datasets like those used in self-driving car research. Using multiple GPUs for deep learning can significantly shorten the time required to train lots of data, making solving complex problems with deep learning feasible.
- On the 4th day we will teach you how to use multiple GPUs to train neural networks. You'll learn:
 - Approaches to multi-GPUs training
 - Algorithmic and engineering challenges to large-scale training
 - Key techniques used to overcome the challenges mentioned above
- Upon completion, you'll be able to effectively parallelize training of deep neural networks using TensorFlow.

Tentative Agenda Day 1: Fundamentals of Accelerated Computing with OpenACC









- 10:00-10:15 Intro
- 10:15-12:00 Profiling
- 12:00-13:00 Lunch Break
- 13:00-14:20 OpenACC Directives
- 14:20-14:30 Coffee Break
- 14:30-15:45 GPU Programming and Data Management
- 15:45-16:00 Q&A, Final Remarks





Tentative Agenda Day 2: Fundamentals of Accelerated Computing with CUDA C/C++









- 09:00-09:15 Introduction CUDA C/C++
- 09:15-10:45 Accelerating Applications with CUDA C/C++



• 10:45-11:00 Coffee Break

All times are in CEST

- 11:00-12:30 Managing Accelerated Application Memory with CUDA unified memory and nsys
- 12:30-13:30 Lunch Break
- 13:30-14:45 Asynchronous Streaming and Visual Profiling for Accelerated Applications with CUDA C/C++
- 14:45-15:00 Q&A



Tentative Agenda Day 3: Fundamentals of Deep Learning









10:00-10:20 Welcome and Intro

10:20-12:00 Introduction to Deep Learning and Convolutional Neural Networks

12:00-13:00 Lunch Break



13:00-14:20 Data Augmentation, Deployment and Pre-Trained Models

14:20-14:30 Coffee Break

14:30-15:45 Advanced Architectures

15:45-16:00 Q&A



Tentative Agenda Day 4: Fundamentals of Deep Learning for Multi-GPUs









10:00-10:15 Introduction

10:15-12:00 Stochastic Gradient Descent



13:00-14:20 Introduction to Distributed Training

14:20-14:30 Coffee Break

14:30-15:45 Algorithmic Challenges of Distributed SGD

15:45-16:00 Q&A





Workshop Webpage









- All slides will be made available during the workshop under:
- https://tinyurl.com/dli-workshop-lrz
- Further information on:
 - Agenda
 - Training Setup
 - Slides
 - Documentation





Training Setup









- To get started, follow these steps:
- Create an NVIDIA Developer account at http://courses.nvidia.com/join Select "Log in with my NVIDIA Account" and then '"Create Account".
- If you use your own laptop, make sure that WebSockets works for you:
 Test your Laptop at http://websocketstest.com
 - Under ENVIRONMENT, confirm that "WebSockets" is checked yes.
 - Under WEBSOCKETS (PORT 80]. confirm that "Data Receive", "Send", and "Echo Test" are checked yes.
 - If there are issues with WebSockets, try updating your browser. We recommend Chrome, Firefox, or Safari for an optimal performance.
- Visit http://courses.nvidia.com/dli-event and enter the event code provided by the instructor.
- You're ready to get started.











 We will use the same link for the complete Workshop: https://lrz-de.zoom.us/j/91750275677?pwd=bHI0WjhXSWVaRi9DSGc3QTlwM04vZz09

Meeting ID: 917 5027 5677

Passcode: 757028

- To ensure a pleasant experience with Zoom Meeting, we encourage participants to download and install the latest Zoom application via https://zoom.us/download.
- If you have problems with your computer audio, you can also **join by phone.** Find your local number: https://lrz-de.zoom.us/u/aeaPLRITtm

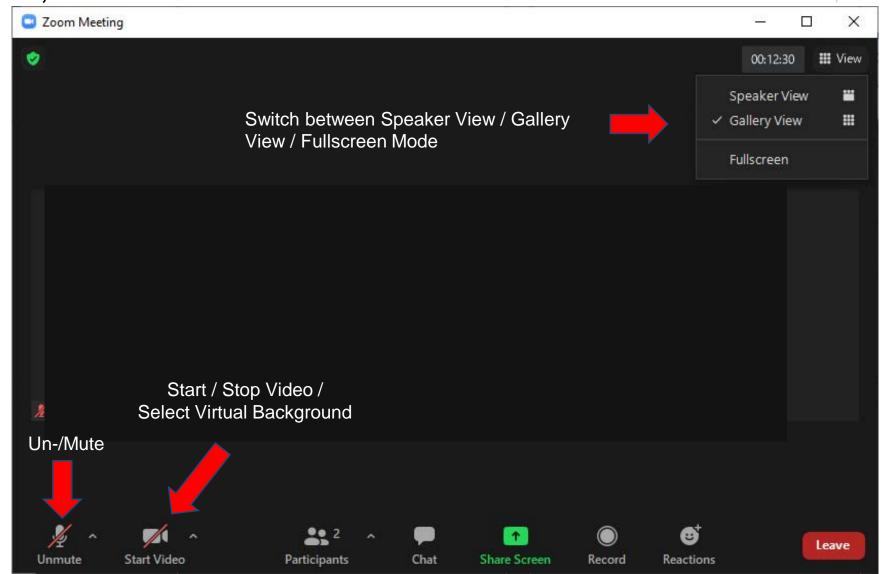














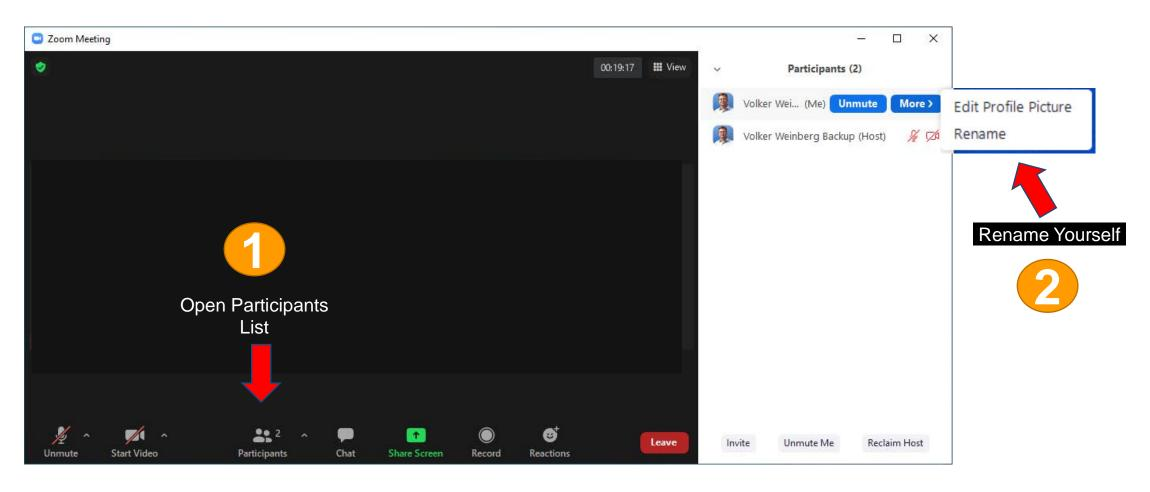








Kindly use "first-name family-name (institute)" as your screenname.



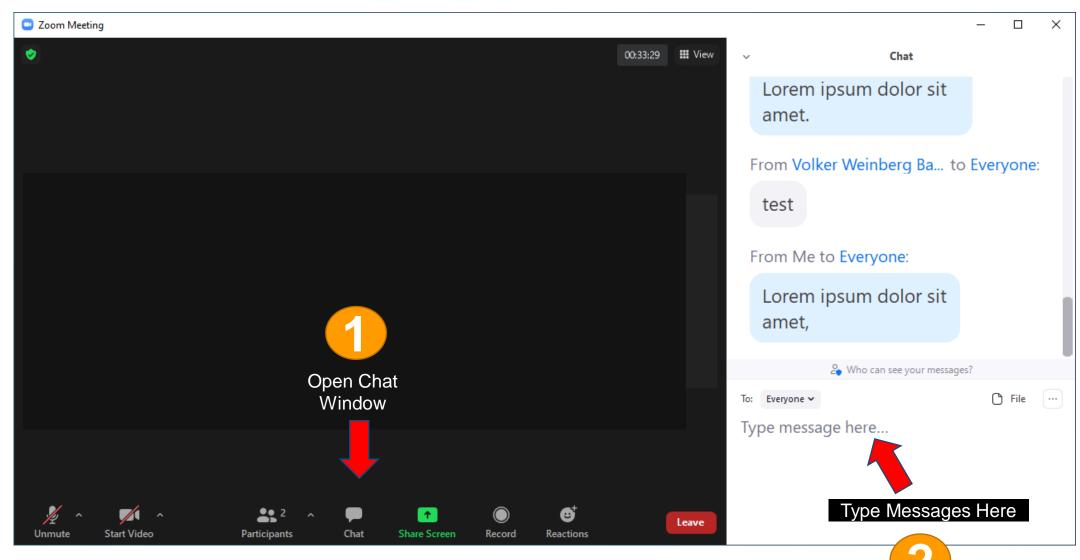












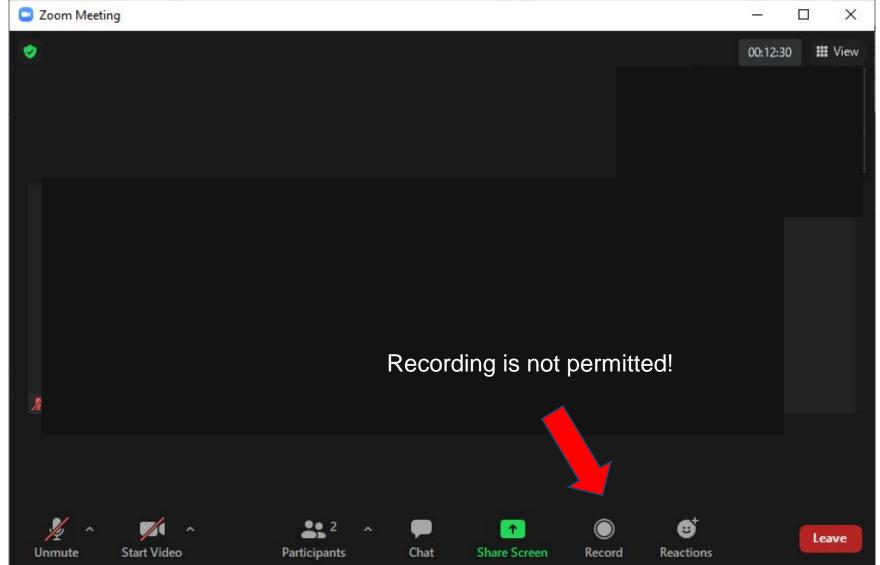














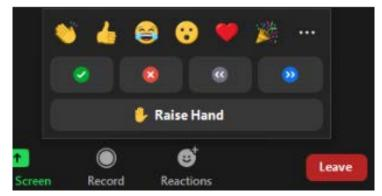








- Use chat window to ask questions during the presentations.
- In Q&A sessions:
 - You can also raise your hand if you have questions.
 - If you do not mind, please **show your video when asking questions** to make this workshop as interactive as possible.
- **Push to Talk:** The Push to Talk feature allows you to remain muted throughout the Zoom meeting and only if you hold down the spacebar you will be unmuted.
- Instant Feedback:













Enjoy the workshop!